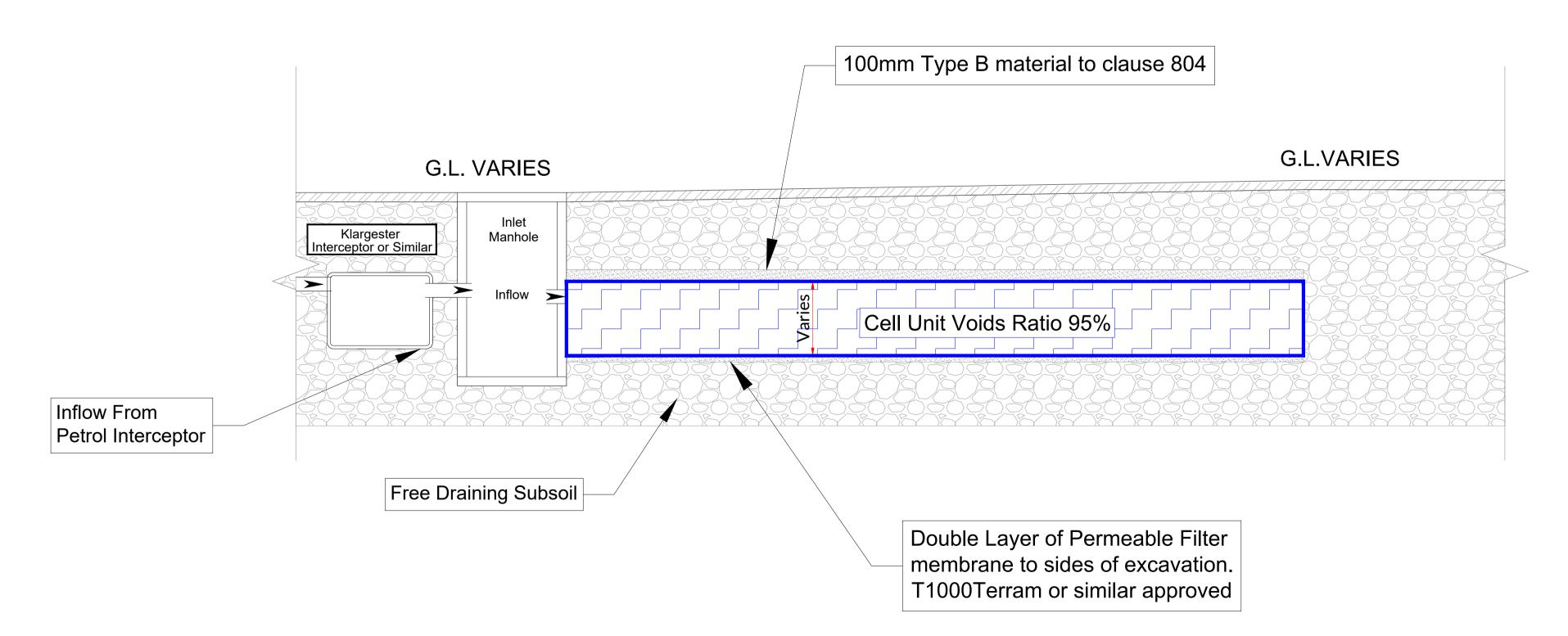


Typical Soakway Unit Plan

SCALE 1:50



Typical Soakway Unit Section A-A SCALE 1:50

NOTES

1. FIGURED DIMENSIONS ONLY TO BE TAKEN FROM THIS

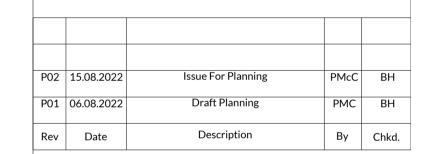
2. ALL DRAWINGS TO BE CHECKED BY THE CONTRACTOR ON SITE

3. ENGINEER TO BE INFORMED BY THE CONTRACTOR OF ANY DISCREPANCIES BEFORE ANY WORK COMMENCES


4. THIS DRAWING IS TO BE READ IN CONJUNCTION WITH RELEVANT DRAWINGS AND SPECIFICATIONS.

5. ALL LEVELS SHOWN RELATE TO ORDNANCE SURVEY DATUM AT MALIN HEAD

NOTE: TYPICAL DETAIL ONLY. CONTRACTOR REQUIRED TO PROVIDE SPECIALIST DESIGNED SYSTEM SPECIFIC FOR THE SITE.



Client:



Residential Development Ennis, Co. Clare

Title

Typical Attenuation / Soakway Unit & Cross-Section Detail

	Scale @ A1:	As Shown	
	Prepared by: PMC	Checked: BH	Date: August 2022
	Project Director:	Michael McDonnell	
	Duarrium Chatrium	5 1 •	

TOBIN

Galway Office Fairgreen House, Fairgreen Road, Galway, H91 AXK8,

Tel: +353 (0)91 565 211

www.tobin.ie

TOBIN Consulting Engineers will not be liable for any use of this document for any purpose other than that for which it was originally prepared and provided. Except where specifically and explicitly agreed in writing by TOBIN Consulting Engineers, as copyright holder, no part of this document may be reproduced or Revi

transmitted in any form and this document shall not be relied upon by any third party for any purpose.

Drawing No.: 11269-2125